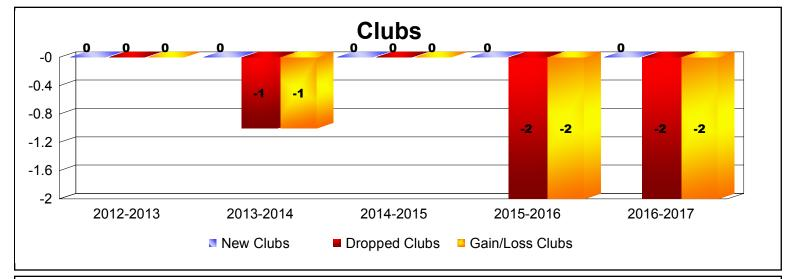
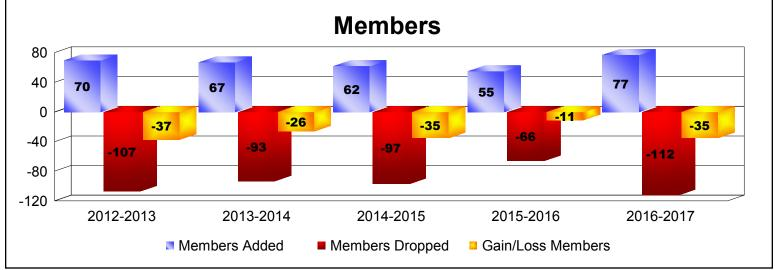
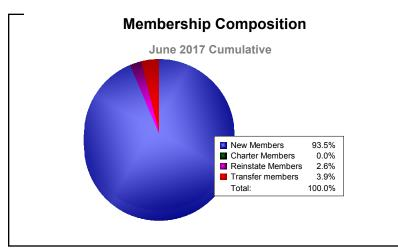
District 101 U

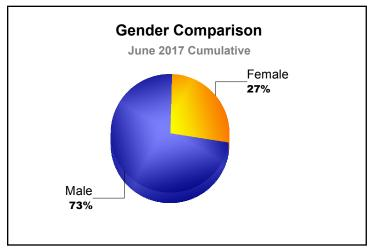
As of June 2017 Cumulative

Year	New Clubs	Dropped Clubs	Gain/ Loss Clubs	New Members	Charter Members	Reinstate Members	Transfer Members	Total Member Added	Total Members Dropped	Gain/ Loss Members
2012-2013	0	0	0	67	0	1	2	70	-107	-37
2013-2014	0	-1	-1	59	0	2	6	67	-93	-26
2014-2015	0	0	0	48	0	1	13	62	-97	-35
2015-2016	0	-2	-2	51	0	1	3	55	-66	-11
2016-2017	0	-2	-2	72	0	2	3	77	-112	-35
Average	0	-1	-1	59	0	1	5	66	-95	-29









MBR0065 Page 1 of 1 7/21/2017 12:53:21PM